HIMOINSA

A YANMAR COMPANY

EHR 45/90

BATTERY POWER GENERATOR

Mobile Power

















GENERAL TECHNICAL DATA		EHR 45/70	EHR 45/90
Nominal rated power	kVA	45	45
Nominal energy storage capacity	kWh	71	85,2
Rated voltage (50Hz)	VAC	400/230	
Maximum power input	А	100	
Maximum passthrough	А	100	
Operating temperature	°C	-15 to 50	
Protection		Overload, Overheat, Short Circuit	
BATTERIES			
Quantity	Un	20	24
Туре		LFP (LiFePO ₄)	
Battery system voltage	VDC	48	
DoD % (depth of discharge)		90%	
Energy density	Wh/kg	111	
Overcurrent capability		up to 2 x recommended current	
Lifetime (90% DoD)	Cycles	6000	
Battery management system		LFP batteries with built-in BMS	
Maintenance charge cycle		1 week	
INVERTER			
Quantity	Un.	3	3
Total nominal power	kVA	45	45
Max. Charging current	А	600	
OVERLOAD			
Peak power of 200% of the nominal power (short-circuit)			0,5 seconds
150% of nominal power where the output voltage remains stable		—— Not available	5 seconds
130% of nominal power where the output voltage remains stable		INOL AVAIIADIE	30 minutes
Start up current of loads (2 Phase motor)			3 x nominal current





EHR 45/90 BATTERY POWER GENERATOR


PERFORMANCE		EHR 45/40	EHR 45/90	
Recommended generator size	kVA	50 - 123		
Max outlet hybrid system	А	165		
Recharging time / Maintenance time				
Recharging time	h	2,84	3,41	
Maintenance recharging (@DoD%)	h	18,60	22,32	
Discharging autonomy				
100% nominal power	h	1,21	1,46	
75% nominal power	h	1,62	1,94	
50% nominal power	h	2,43	2,91	
25% nominal power	h	4,85	5,83	
RENEWABLE ENERGY				
MPPT		2 x 4kW MPPT		
Protections		SPD + MLCB		
Max. PV short circuit current		140A (max 30A per MC4 conn.)		
Max. PV voltage		250V		
Connectors		6 pair 30A - MC4		

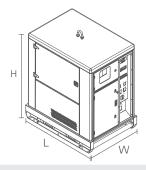
DIMENSIONS AND WEIGHT		EHR 45/70	EHR 45/90
Dimensions (L x W x H)	mm	1620 x 1150 x 2200	
Weight	kg	1688	1816
Batteries Weight	kg	640	768











SCOPE OF SUPPLY

CANOPY

 Powder coating with primer coating according to HIMOINSA standards.

ACCESIBILITY

- Wide doors to check servicing and commisioning in customer interface.
- Cables entry

SECURITY

- Internal locker for batteries.
- Antitheft hinges and door lockers.
- Earth pin (grounding rod not included)

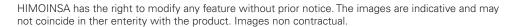
TRANSPORTABILITY

- Forklift pockets
- · Lifting hook

OPTIONALS

- Custom colors.
- Custom sockets distribution (input and output)
- · Automatic Bypass function

- Galvanized baseframe
- Trailer







CONTROL PANEL	
Model	HICORE Control module with TFT4.3" display and buttons
Remote generator start	Dry contact relay
Remote communication	3G/4G Dual SIM modem / router. eHR Battery Power Box Software / C2Cloud
Communication	Web APP





HICORE guarantees the optimisation of the different power sources by means of an interface that has been designed to provide a guided and simple experience for any operator, who will be able to choose the most appropriate working mode at any given moment. In addition, to ensure immediate start-up, we offer a Plug&Play mode which allows the EHR to automatically decide which is the best operational option at any given moment based on a constant analysis of the load profile and the connected sources.



Start ASSISTANT to set up a working mode or to charge the batteries.




User experience

Easy system configuration and handling. Smart guidance throughout the start-up process with a wizard, making it esay to operate the unit.



Always connected

Get all the performance info you need through C4CLOUD which comes pre-installed on the unit. Monitor, read and analyse all the performance and load profile information locally or remotely (4G) to optimise your site's power solution.



SOCKETS OPTIONS		400V/50Hz/3p+N	
		V3	V4
	CETAC 5Px125A 400v	-	1
IN	CETAC 3Px16A 230v	1	1
	CETAC 5Px125A 400v	-	1
	CETAC 5Px63A 400v	1	1
	CETAC 5Px32A 400v	1	1
OUT	CETAC/PIM/RIM 3Px16A 230v	2	2

Every socket include circuit breaker. Power Output protected by Earth Leakage Relay. Domestic sockets with ELR



